
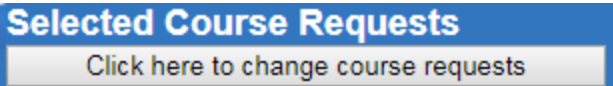
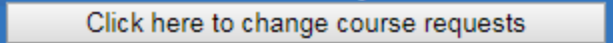




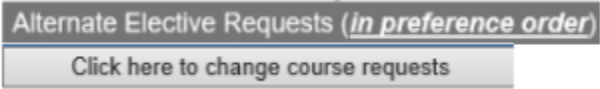





Directions for entering course requests in SIS StudentVUE

<p>Log on to SIS StudentVUE Enter username (student ID) and password</p>	<p>https://sisstudent.fcps.edu/SVUE/Login_Student_PXP_OVR.aspx</p>
<p>Course Requests In this section, you should already see Health and PE listed two times.</p> <p>For some students, other courses have already been selected.</p> <p>In this section, you will enter:</p> <ul style="list-style-type: none"> - 4 core classes - Top electives choices 	<ol style="list-style-type: none"> 1. On the left side bar, select  2. To enter courses, click   3. Select you 4 core classes. <ul style="list-style-type: none"> • Choose your English course by searching the  and clicking . When the course is shown, select . • Save your selection by clicking  • Repeat this process to select your math, science, and social studies classes. 4. Select your year-long electives using the same steps as above. Choose one or two year-long electives. If you choose two year-long electives, you are finished with this section! 5. Select your semester electives using the same steps as above. <ul style="list-style-type: none"> • If you are entering two semester electives, first select your top arts elective choice and then select your top design electives choice. • If you are entering four semester electives, first select your top arts elective choice and then select your top design electives choice. The select your 2nd arts elective choice, and then choose your 2nd design elective choice.

<p>Elective Alternate Requests</p> <p>All students will enter 6 alternate requests. These are your next electives choices that you did not already enter above.</p> <p>Alternate courses must be entered in preferential order, rotating arts and design choices.</p>	<p>When entering your 6 alternative choices, enter an arts choice and then a design choice, then another arts choice and then a design choice, then another arts choice and then a design choice.</p> <p>If you selected four semester electives, you will enter</p> <ol style="list-style-type: none"> 1. To enter elective alternate request, click  2. Search for each course using the <input type="text" value="Course ID"/> and clicking . When the course is shown, select . 3. Save your selection by clicking 
<p>Check for Completion</p>	<p>Your completed requests should include:</p> <ul style="list-style-type: none"> • A Health/PE class (already entered) • 4 Core Classes - English, math, science, social studies (already entered for level IV AAP students) • Electives - 2 year-long electives OR 1 year-long elective and 2 semester electives OR 4 semester electives. • 6 Alternative Electives - 3 arts and 3 design choices

Online course selections are due by March 1, 2019.